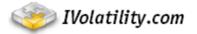
# Data Download Wizard

http://www.ivolatility.com/



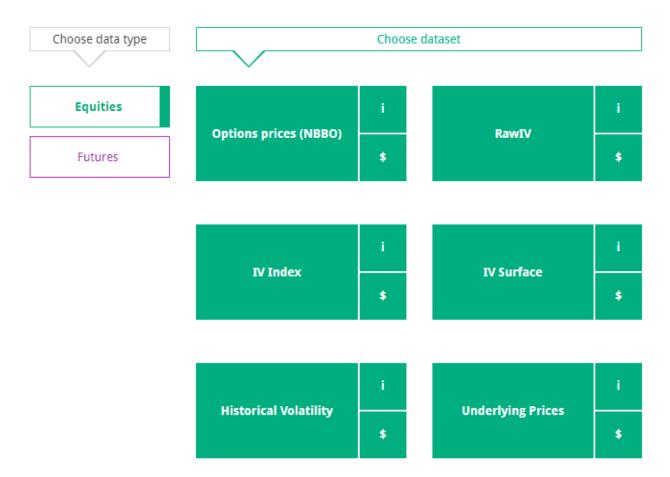
## Introduction

For relatively small data requests <\$100 we offer a tool to download the data directly from our database. The 'Data Download Wizard' provides an intuitive interface that allows you to download volatility data on individual stocks in a .csv (comma separated value) file, which can be easily imported into Excel or other desktop applications.

There are 2 pages in the Data Download wizard: Dataset Selection page and Making an Order page.

# **Dataset Selection**

At this page, you can choose one dataset from the six available: Options Prices, RawIV, IVIndex, Vol Surface by Moneyness, HV and Underlying Prices by clicking on the dataset name. You can see dataset description and prices using "i" and "\$" button, accordingly. Also you can switch between equities and futures using the "Type" field.





# Making an order

When you have chosen the dataset you can to start to put together your order. Choose your favorite group by clicking on the **'Favorites'** button or type in a list of instruments in the search field. In case the ticker is not found, you can use our **'Advanced search'**.

### 

	Options prices (NBBO)	Download sample
Instrument	<b>Q</b> <u>Advanced search</u>	★ <u>Favorites</u>
GOOG		Q
GOOG:NASDAQ		Stock - USA
Google Inc [class C]		
GOOG7:NASDAQ		Stock - USA
Google Inc		
GOOGL:NASDAQ		Stock - USA
Google Inc [class A]		

Then enter start (**'From'** field) and end (**'To'** field) dates for your ticker list; they are applied to all names in your list (unless one of them has a later start date).

Earliest options data start November 2000 for US/Canada, Europe starts 2000 but many markets were added later, Asia starts November 2008. After the earliest start date, we usually have options data since the very first day they appeared in the market.

In some cases (when choosing IVIndex) you may see a start date for US May-1999, indeed, IVIndex 30 days starts in 1999, while other terms (60 to 180) start Nov-2000.

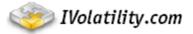
Earliest US stock prices data start in 1995 (this applies only to HV data).

Also you can choose daily, weekly or monthly (first/last business day) data (in the **'Frequency'** field).

After you filled all the fields, you might see the following notice:

Estimated file size is about 16.98 Gb while the limit is 10 Gb. You can either split your request in several 2 portions by time interval or make a custom **data request** .

This means you have chosen a data order that is too large. You can either split it as recommended or send us a request.



If the data size is <10 Gb you will see the data fee:

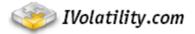
0	ptions pr	ices (NBBO)	Download sample		
Instrument	€ <u>Advan</u>	★ <u>Favorites</u>			
			Q		
SPY:NYSEArca					
From		То			
09/18/2017		09/21/2017			
Frequency					
Daily	~				
\$0.0336					
Agree to be charged \$0.0336 no	w				
Receive daily updates (\$0.24)					

### Make an order

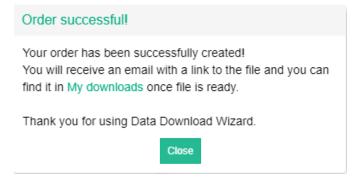
If you agree, check "**Agree to be charged ... now**", press "**Make an order**" button and you will receive the file with your data in your email once file is ready. In addition, the file will be available in "My Downloads" page.

Please note, you will be charged right after you click 'Make an order'. You will get access to the data information and there is no refund.

Check **"Receive daily updates...**" if you want to receive daily updates for selected instruments (you will be charged at the end of each month).



If the charge goes through, you will see the following notice:



If there are any problems with your order, you will be given a notification and would need to contact us at support@ivolatility.com.

All your downloads are saved in "My Downloads" page. You can always re-load data later for free:

Your downloads							
<ul> <li>All downloads</li> <li>Historical Data Down</li> <li>Daily Updates</li> </ul>	loads ALL						
Order Date	Dataset	Symbols	Start Date	End date	Frequency	Fee	Download
06/09/2017 12:34	Individual contracts (Raw IV) data	BAC:NYSE GLD:NYSEArca IBM:NYSE MSFT:NASDAQ	05/31/2000	06/08/2017	Monthly: last business day	\$15.78	B
		QQQ:NASDAQ SPY:NYSEArca					
06/07/2017 14:42	Options prices (NBBO) with volume and open interest	QQQ:NASDAQ SPY:NYSEÀrca GOOG:NASDAQ	04/30/2014	06/06/2017	Monthly: last business day	\$3.00	C

If you have any questions please contact us at support@ivolatility.com